Optical Sensors

Honeywell



SENSING AND CONTROL

Product Range Guide

For innovation that's well apart, there's only Honeywell Sensing and Control.

With more than 50,000 products ranging from snap-action, limit, toggle, and pressure switches to position, speed, pressure, and airflow sensors, Honeywell Sensing and Control (S&C) has one of the broadest sensing and switching portfolios available.

Honeywell sensor, switch, and control components are tailored to exact specifications for stronger performance, longer productivity, and increased safety. Enhanced accuracy and durability are built into every part, improving output and endurance. For our customers, this can reduce expenditures and operational costs. Our global footprint and channels help to competitively price such components for your chosen application and provide immediate technical support.

Our expertise in aerospace and defense, transportation, medical, and industrial industries means we offer products and solutions for a wide range of applications. But, an impressive product line is only one part. We possess unique engineering expertise and value-added capabilities.

While Honeywell's switch and sensor solutions are suitable for



engineered solutions offer enhanced precision, repeatability, and ruggedness. We offer domain knowledge and technology resources, along with a close working relationship, to develop and deliver cost-effective, individually tailored solutions. Whether clean-slate development or simple modifications to an existing design are needed, our expertly engineered solutions help to meet the most stringent requirements with world-class product designs, technology integration, and customer-specific manufacturing.

With a 75-year legacy in the switch and sensor business, Honeywell S&C has earned a reputation for reliability and excellence. Our strong product designs, Six Sigma Plus manufacturing environment, and robust testing facilities help provide quality out of the box, as well as enhanced, sustainable performance down the line.

Global service, sourcing, and manufacturing. Industry-leading engineers. Value-added assemblies and solutions. Construction to required specifications. A one-stop, full-service, globally competitive supplier... Honeywell Sensing and Control.

Table of Contents

SERCOS Transmitters and Receivers	3
Duplexers	4
Encoder Detectors & Transmissive Encoders	5
Detectors: Photodarlington & Photodiode	6-7
Emitters: Metal and Plastic/Ceramic Packages	8-9
Optoschmitt: Detectors and Sensors	. 10-11
RAB ALGER ATA	
300	WSEA

Phototransistors: Metal and Plastic Packages 1	2-13
Reflective Sensors & Low-Light Rejection Phototransistors1	4-15
Transmissive Sensors 1	6-17
Liquid Level Sensors 1	8-19
Honeywell S&C Core Industry Segments	0-21
Honeywell S&C Product Portfolio	2-23

Fiber Optics SERCOS Transmitters and Receivers



SERCOS transmitters convert optical input into electrical signal and are designed for data transmission in industrial LAN applications. SERCOS receivers provide digital output to indicate presence or absence of liquid, and sealed products have reverse polarity and overvoltage protection.





Series	HFE7000-210	HFE7020-210
Туре	transmitter	transmitter
Housing style/material	plastic SMA fiber DIP	plastic SMA fiber DIP
Data rate	50 Mbps	156 Mbps
Fiber coupled output power	-10 dBm min. at 10 mA	-1.5 dBm typ. at 30 mA
Power dissipation	250 mW	250 mW
Forward current	40 mA	50 mA
Operating temp. range	0 °C to 70 °C [32 °F to 158 °F]	0 °C to 67 °C [32 °F to 140 °F]
Measurements (H x W x D)	9,6 mm x 12,5 mm x 15,2 mm [0.38 in x 0.5 in x 0.6 in]	9,6 mm x 12,5 mm x 15,2 mm [0.38 in x 0.5 in x 0.6 in]
Features	designed to work with HFD7000-XXX and HFD7500-XXX; super bright LED; enhanced power output and reliability	designed to work with HFE7520-210; enhanced power output and reliability





Series	HFD7520-2XX	HFD7000-2XX
Туре	receiver	receiver
Housing style/material	plastic SMA fiber DIP	plastic SMA fiber DIP with plastic or metal barrel
Data rate	156 Mbps max.	16 Mbps max.
Operating temp. range	-20 °C to 70 °C [-4 °F to 158 °F]	-0 °C to 70 °C [32 °F to 158 °F]
Minimum detectable signal level	-22 dBm at 650 nm	-21 dBm at 660 nm
Current consumption	40 mA	45 mA
Supply voltage	-0.5 V to 7 V	4.75 V to 5.25 V
Measurements (H x W x D)	9,6 mm x 12,5 mm x 15,2 mm [0.38 in x 0.5 in x 0.6 in]	9,6 mm x 12,5 mm x 15,2 mm [0.38 in x 0.5 in x 0.6 in]
Features	designed to work with HFE7020-210; PECL voltage conversion output; wide dynamic range; enhanced reliability	designed to work with HFE7000; enhanced mechanical stability; enhanced RFI/EMI/ESD shielding; TTL output



Fiber Optics Duplexers



Duplexers contain two devices per module so they may communicate in opposing directions simultaneously and independently. May be used to multiplex two signals to a single fiber and where dual fiber solution is neither possible nor economical.





		11		11
Series	HOD2236-111	/BBA	HOD4090-111	/BBA
Device location	Port 1	Port 2	Port 1	Port 2
Device type	transmit 1300 nm multimode laser	receive 850 nm PIN diode	receive 1300 nm PIN diode	transmit 850 nm VCSEL
Rise/fall time	< 3 ns	< 3 ns	< 3 ns	< 3 ns
Fiber coupled power range	40 μW to 100 μW	-	_	200 μW to 400 μW
Slope efficiency	0.35 mW/mA typ.	-	-	0.2 mW/mA typ.
Forward voltage	1.2 V typ.	_	_	1.8 V typ.
Threshold current	12 mA typ.	-	-	3.6 mA typ.
Spectral bandwidth	2 nm typ.	_	_	0.85 nm max.
Response time	0.5 ns max.	3 ns max.	1 ns max.	300 ps max.
Flux responsivity	-	0.3 A/W typ.	0.50 A/W typ.	-
Dark current	-	0.05 nA typ.	2.0 nA typ.	-
Reverse voltage	-	50 V max.	20 V max.	-
Capacitance	-	1.5 pF typ.	1.5 pF typ.	-
Optical budget when used with corresponding duplexer	< 10 dB	< 10 dB	< 10 dB	< 10 dB
Connector	ST low profile	ST low profile	ST low profile	ST low profile
Operating temperature range	0 °C to 70 °C [32 °F to 158 °F]	0 °C to 70 °C [32 °F to 158 °F]	0 °C to 70 °C [32 °F to 158 °F]	0 °C to 70 °C [32 °F to 158 °F]
Mounting	pcb	pcb	pcb	pcb
Measurements	16,06 mm H x 9,65 mm [0.63 in H x 0.38 in W :		16,06 mm H x 9,65 mm [0.63 in H x 0.38 in W	
Features	full duplex over single fiber; dc to 160 mHz link bandwidth; link budgets of 2 km [1.25 miles] or greater; 40 dB isolation; other transmitter/receiver configurations, housings, and connector options available			

Infrared Sensors Encoder Detectors & Transmissive Encoders



Encoder detectors are monolithic ICs that consist of two adjacent diodes, amplifiers, and Schmitt trigger output stages. Transmissive encoders contain an IR LED facing a dual output encoder in a plastic-molded housing, and the detector generates two output signals. Potential applications include printer and copiers, metering, data storage systems, motion control, scanning, medical equipment, and more.





Series	HLC2701	HLC2705
Туре	side-looking	side-looking
Output option	speed/direction (A-B output)	speed/direction (tach output)
Resolution	0,03 mm [0.009 in]	0,46 mm [0.018 in]
Package style	pc mount	pc mount
Tach pulse width	-	3 µs to 20 µs
Tach pulse level, active	-	0.4 V
Output rise/fall time	100 ns	-
Supply voltage	4.5 V to 5.5 V	4.5 V to 5.5 V
Mounting configuration	through-hole	through-hole
Termination style	0,51 mm [0.020 in] sq leads min. lead length 19,05 mm [0.75 in]	0,51 mm [0.020 in] sq leads min. lead length 19,05 mm [0.75 in]
Measurements	2,06 mm H x 5,84 mm W x 23,57 mm L [0.081 in H x 0.23 in W x 0.928 in L]	2,06 mm H x 5,84 mm W x 23,57 mm L [0.081 in H x 0.23 in W x 0.928 in L]
Features	TTL/LSTTL/CMOS compatible; inverting logic option; linear or rotary encoder applications; mechanically and spectrally matched to SEP8506 and SEP8706	TTL/LSTTL/CMOS compatible; on-chip quadrature logic; linear or rotary encoder ap- plications; mechanically and spectrally matched to SEP8506 and SEP8706







Series	HOA0901	HOA0902	
Туре	sensor	sensor	
Output option	speed/direction (A-B output)	speed/direction (tach output)	
Resolution	0,03 mm [0.009 in]	0,46 mm [0.018 in]	
Package style	pc mount	pc mount	
Tach pulse width	-	3 µs to 20 µs	
Tach pulse level, active	-	0.4 V	
Output rise/fall time 100 ns –		-	
Infrared emitter < 15 mA		< 15 mA	
Supply voltage 4.5 V to 5.5 V		4.5 V to 5.5 V	
Mounting configuration dual mounting tabs (-012 or no tab pcb mount) (-011)		dual mounting tabs (-012 or no tab pcb mount) (-011)	
Termination style	0,51 mm [0.020 in] sq leads min. lead length 12,7 mm [0.5 in]	0,51 mm [0.020 in] sq leads min. lead length 12,7 mm [0.5 in]	
Measurements	10,64 mm H x 24,38 mm W x 23,34 mm L [0.419 in H x 0.96 in W x 0.919 in L]	10,64 mm H x 24,38 mm W x 23,34 mm L [0.419 in H x 0.96 in W x 0.919 in L]	
Features	direct TTL interface; inverting logic option; internal temperature compensation	direct TTL interface; internal temperature compensation	



Infrared Sensors Detectors: Photodarlington and Photodiode



PLEASE INSERT YOUR CARD WITH THE MAG STRIP DOWN AND TO THE RIGHT



Photodarlington detectors provide non-linear, high gain analog output. Often used for lower available light inputs, greater detecting distances, or when higher current output is needed. Photodiode detectors offer very linear, high-speed analog output. Often used in encoders and data transfer applications.

11

_		<i>I</i>		di la constante da la constant
Series	SD1410(L)	SD2410	SD3410	SD5410
Туре	photodarlington	photodarlington	photodarlington	photodarlington
Package style	coaxial, leaded case	miniature pill	TO-46 flat window	TO-46 dome lensed
Angular response	24°	48°	90°	12°
Light current minimum	0.6 mA	1 mA	0.6 mA	2 mA
Reverse break- down voltage	-	-	-	-
Dark current	250 nA	250 nA	250 nA	250 nA
Rise/fall time	75 μs typ.	75 μs typ.	75 μs typ.	75 μs typ.
Mounting configuration	through-hole	through-hole	through-hole	through-hole
Termination style	0,46 mm [0.018 in] round leads min. lead length 25,0 mm [1.0 in]	1,57 mm (0.062 in) hole	0,46 mm [0.018 in] round leads min. lead length 12,7 mm [0.5 in]	0,46 mm [0.018 in] round leads min. lead length 12,7 mm [0.5 in]
Measurements	Ø 1,57 mm x 25,4 mm L [Ø 0.062 in x 1.0 in L]	2,24 mm H x 1,57 mm W x 3,18 mm L [0.088 in H x 0.062 in W x 0.125 in L]	Ø 5,56 mm x 12,70 mm L [Ø 0.219 in x 0.50 in L]	Ø 4,06 mm x 17,77 mm L] [Ø 0.160 in x 0.688 in L]
Features	higher typical output currents; wide sensitivity and temperature ranges; mechanically and spectrally matched to SE1450 and SE1470 emitters	wide operating temperature and sensitivity ranges; can be directly mounted to pc-boards; mechanically and spectrally matched to SE2460 and SE2470 emitters	wide operating temperature and sensitivity ranges; mechanically and spectrally matched to SE3450/5450, SE2455/5455, and SE3470/5470 emitters	wide operating temperature and sensitivity ranges; mechanically and spectrally matched to SE3450/5450, SE2455/5455, and SE3470/5470 emitters

Y		P			
SDP8105	SDP8106	SD2420	SDP8276	SD1420(L)	SMD2420
photodarlington	photodarlington	photodiode	photodiode	photodiode	photodiode
T1	side-detecting	miniature pill	side-detecting	coaxial, leaded case	surface mount, glass lens
20°	50°	48°	50°	24°	28°
0.5 mA	1 mA	7 μΑ	4 μΑ	5 μΑ	6 μΑ
-	-	50 V	50 V	50 V	50 V
250 nA	250 nA	20 nA max.	50 nA max.	5 nA max.	5 nA max.
75 μs typ.	75 μs typ.	50 ns	50 ns	50 ns	20 ns
through-hole	through-hole	through-hole	through-hole	through-hole	SMT
0,51 mm [0.020 in] sq leads min. lead length 12,7 mm [0.5 in]	0,51 mm [0.020 in] sq leads min. lead length 12,7 mm [0.5 in]	1,57 mm [0.062 in] hole	0,51 mm [0.020 in] sq leads min. lead length 12,7 mm [0.5 in]	0,46mm [0.018 in] round leads min. lead length 25,0mm [1.0 in]	SMT
Ø 5,08 mm x 12,7 mm L [Ø 0.20 in x 0.5 in L]	2,28 mm H x 4,45 mm W x 18,43 mm L [0.09 in H x 0.175 in W x 0.725 in L]	2,24 mm H x 1,57 mm W x 3,18 mm L [0.088 in H x 0.062 in W x 0.125 in L]	2,24 mm H x 1,57 mm W x 3,18 mm L [0.088 in H x 0.062 in W x 0.125 in L]	Ø 1,57 mm x 25,4 mm L [Ø 0.062 in x 1.0 in L]	2,54 mm H x 2,1 mm W x 3,81 mm L [0.10 in H x 0.083 in W x 0.15 in L]
consistent optical properties; mechanically and spectrally matched to SEP8505 and SEP8705 emitters	mechanically and spectrally matched to SEP8506 and SEP8706 emitters	wide operating temperature range; can be directly mounted on pc-boards; mechanically and spectrally matched to SE2460 and SE2470 emitters	linear response; enhanced response time; internal visible light rejection filter; mechanically and spectrally matched to SEP8506 and SEP8706 emitters	wide operating temperature range; mechanically and spectrally matched to SD1420, SD1440, and SD1410	robust ceramic package with glass lensed optics; upright or inverted mounting capability; compatible with automated solder processes; tape and reel available

Infrared Sensors Emitters: Metal and Plastic/Ceramic Packages



Metal-packaged emitters are potentially used in commercial/industrial analog output applications and offer non-linear, fast-to-medium speed response with a glass lens that provides superior optics. Plastic/ceramic-packaged emitters are also potentially used in commercial/industrial applications when a consistent infrared light source is required.

			19 A
Metal	SE1450(L)	SE1470(L)	SE2460
Туре	GaAs	AIGaAs	GaAs
Package style	coaxial, lead case	coaxial, lead case	miniature pill
Beam angle	24°	24°	18°
Power output	0.7 mW min.	1.1 mW/cm ² to 4.5 mW/cm ²	1 mW min.
Output wavelength	935 nm	880 nm	935 nm
Spectral bandwidth	50 nm	80 nm	50 nm
Forward voltage	1.6 V	1.8 V	1.6 V
Mounting configuration	through-hole	through-hole	through-hole
Termination style	0,46 mm [0.018 in] round leads min. lead length 25,0 mm [1.0 in]	0,46 mm [0.018 in] round leads min. lead length 25,0 mm [1.0 in]	1,57 mm [0.062 in] hole
Measurements	Ø 1,57 mm x 25,4 mm L [Ø 0.062 in x 1.0 in L]	Ø 1,57 mm x 25,4 mm L [Ø 0.062 in x 1.0 in L]	2,24 mm H x 1,57 mm W x 3,18 mm L [0.088 in H x 0.062 in W x 0.125 in L]
Features	wide operating temperature range; mechanically and spectrally matched to SD1420, SD1440, and SD1410		wide operating temperature range; can be directly mounted on pc-boards; mechanically and spectrally matched to SD2410, SD2420, and SD2440

Note: Product photos not to scale; may be enlarged to show detail.





Plastic/Ceramic	SEP8505	SEP8506
Туре	GaAs	GaAs
Package style	T1	side emitting
Beam angle	15°	50°
Power output	2 mW/cm ² to 4 mW/cm ²	0.33 mW/cm ² to 0.52 mW/cm ²
Output wavelength	935 nm	935 nm
Spectral bandwidth	50 nm	50 nm
Forward voltage	1.5 V	1.5 V
Mounting configuration	through-hole	through-hole
Termination style	0,46 mm [0.018 in] round leads min. lead length 12,7 mm [0.5 in]	0,46 mm [0.018 in] round leads min. lead length 12,7 mm [0.5 in]
Measurements	Ø 5,08 mm x 19,05 mm L [Ø 0.20 in x 0.625 in L]	2,24 mm H x 1,57 mm W x 3,18 mm L [0.088 in H x 0.062 in W x 0.125 in L]
Features	consistent on-axis optical properties; mechanically and spectrally matched to SDP8405 and SDP8105	mechanically and spectrally matched to SDP8406, SDP8106, and SDP8000/8600

2				
SE2470	SE3455	SE3470	SE5455	SE5470
AIGaAs	GaAs	AIGaAs	GaAs	AIGaAs
miniature pill	TO-46 flat window	TO-46 flat window	TO-46 dome lensed	TO-46 dome lensed
18°	90°	90°	20°	20°
6 mW/sr min.	5.4 mW min.	10.5 mW min.	4.8 mW min.	2.6 mW/cm ² min.
880 nm	935 nm	880 nm	935 nm	880 nm
80 nm	50 nm	80 nm	50 nm	80 nm
1.8 V	1.7 V	1.9 V	1.7 V	1.9 V
through-hole	through-hole	through-hole	through-hole	through-hole
1,57 mm [0.062 in] hole	0,46 mm [0.018 in] round leads min. lead length 12,7 mm [0.5 in]	0,46 mm [0.018 in] round leads min. lead length 12,7 mm [0.5 in]	0,46 mm [0.018 in] round leads min. lead length 12,7 mm [0.5 in]	0,46 mm [0.018 in] round leads min. lead length 12,7 mm [0.5 in]
2,24 mm H x 1,57 mm W x 3,18 mm L [0.088 in H x 0.062 in W x 0.125 in L]	Ø 5,56 mm x 12,70 mm L [Ø 0.219 in x 0.50 in L]	Ø 5,56 mm x 12,70 mm L [Ø 0.219 in x 0.50 in L]	Ø 4,06 mm x 17,77 mm L [Ø 0.160 in x 0.688 in L]	Ø 4,06 mm x 17,77 mm L [Ø 0.160 in x 0.688 in L]

wide operating temperature range; can be directly mounted on pc-boards; mechanically and spectrally matched to SD2420, SD2440, and SD2410

wide operating temperature range; may be used with high-pulsed current applications; mechanically and spectrally matched to SD3421/5421, SD3443/5443/5491, SD3410/5410, and SD5600









	No. of Concession, Name		•
SEP8705	SEP8706	SEP8736	SME2470
AlGaAs	AIGaAs	AlGaAs	AlGaAs
T1	side emitting	tight beam side looker	surface mount, glass lens
15°	50°	10°	24°
2.7 mW/cm ² to 7.8 mW/cm ²	0.45 mW/cm ² to 0.9 mW/cm ²	1.2 mW/cm ² to 3 mW/cm ²	0.6 mW/cm ² min.
880 nm	880 nm	880 nm	880 nm
80 nm	80 nm	80 nm	80 nm
1.7 V	1.7 V	1.7 V	1.5 V
through-hole	through-hole	through-hole	SMT
0,51 mm [0.020 in] sq leads min. lead length 12,7 mm [0.5 in]	0,51 mm [0.020 in] sq leads min. lead length 12,7 mm [0.5 in]	0,51 mm [0.020 in] sq leads min. lead length 12,7 mm [0.5 in]	SMT
Ø 5,08 mm x 19,05 mm L [Ø 0.20 in x 0.625 in L]	2,24 mm H x 1,57 mm W x 3,18 mm L [0.088 in H x 0.062 in W x 0.125 in L]	2,28 mm H x 4,45 mm W x 18,43 mm L [0.09 in H x 0.175 in W x 0.725 in L]	2,54 mm H x 2,1 mm W x 3,81 mm L [0.10 in H x 0.083 in W x 0.15 in L]
consistent optical properties; mechanically and spectrally matched to SDP8405 and SDP8105	mechanically and spectrally matched to SDP8406, SDP8106, and SDP8000/8600	enhanced coupling distance; mechanically and spectrally matched to SDP8436	robust ceramic package with glass lensed optics; mechanically and spectrally matched to SMD2420 and SMD2440; upright or in- verted mounting; compatible with automated solder processes; tape and reel available

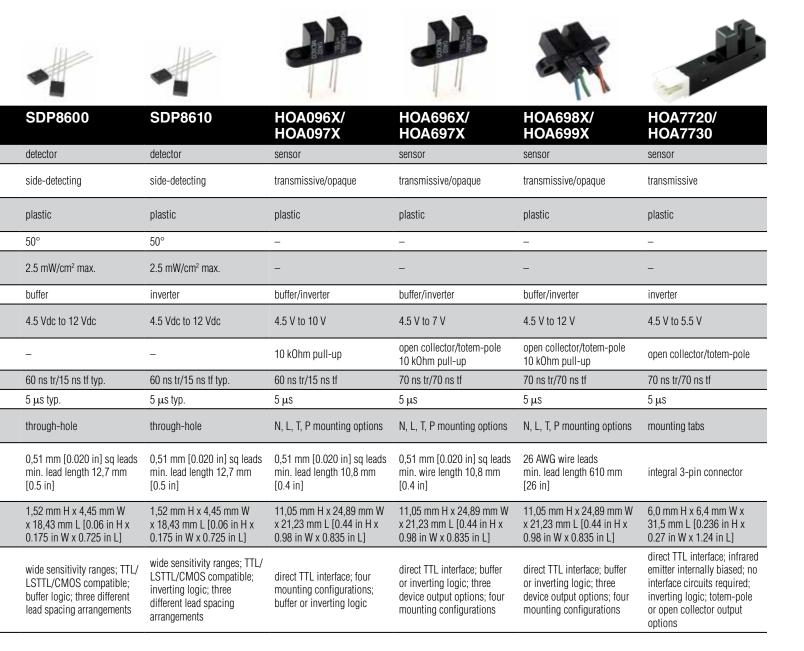
Infrared Sensors Optoschmitt: Detectors and Sensors



Detectors consist of a photodiode, amplifier, voltage regulator, Schmitt trigger, and output stage with a 10 kOhm pull-up resistor, open collector, or totem-pole output. IR LED sensors facing Optoschmitt detector in plastic molded housing – switching occurs when opaque object passes between emitter and detector. Digital output used for presence/ absence, motion sensing and encoding.

	ø	ø	ø	ð
Series	SD5600	SD5610	SD5620	SD5630
Туре	detector	detector	detector	detector
Package style/ housing	TO-46 dome lensed	TO-46 dome lensed	TO-46 dome lensed	TO-46 dome lensed
Package components	metal	metal	metal	metal
Angular response	12°	12°	12°	12°
Turn-on threshold irradiance	2.5 mW/cm ² max.	2.5 mW/cm ² max.	0.25 mW/cm ²	0.25 mW/cm ²
Output logic	buffer	inverter	buffer	inverter
Supply voltage (range)	4.5 Vdc to 16 Vdc	4.5 Vdc to 16 Vdc	4.5 Vdc to 16 Vdc	4.5 Vdc to 16 Vdc
Output type	-	-	_	_
Rise/fall time	60 ns tr/15 ns tf typ.	60 ns tr/15 ns tf typ.	60 ns tr/15 ns tf typ.	60 ns tr/15 ns tf typ.
Propagation delay	5 μs typ.	5 μs typ.	5 μs typ.	5 μs typ.
Mounting configuration	through-hole	through-hole	through-hole	through-hole
Termination style	0,46 mm [0.018 in] round leads min. lead length 12,7 mm [0.5 in]	0,46 mm [0.018 in] round leads min. lead length 12,7 mm [0.5 in]	0,46 mm [0.018 in] round leads min. lead length 12,7 mm [0.5 in]	0,46mm [0.018in] round leads min. lead length 12,7mm [0.5in]
Measurements	Ø 4,06 mm x 17,77 mm L [Ø 0.160 in x 0.688 in L]	Ø 4,06 mm x 17,77 mm L [Ø 0.160 in x 0.688 in L]	Ø 5,56 mm x 17,77 mm L [Ø 0.219 in x 0.688 in L]	Ø 5,56 mm x 17,77 mm L [Ø 0.219 in x 0.688 in L]
Features	6° nominal acceptance angle; enhanced noise immunity; TTL/LSTTL/ CMOS compatible; buffer logic	6° nominal acceptance angle; enhanced noise immunity; TTL/LSTTL/ CMOS compatible; inverting logic	6° nominal acceptance angle; enhanced noise immunity; TTL/LSTTL/ CMOS compatible; buffer logic; two sensitivity ranges	6° nominal acceptance angle; enhanced noise immunity; TTL/LSTTL/ CMOS compatible; inverting logic; two sensitivity ranges

First six products are detectors; final four products are sensors.



Infrared Sensors Phototransistors: Metal and Plastic Packages

Series



Phototransistors are often used in commercial/industrial analog output applications where a non-linear, fast-to-medium speed response is required. Metal-packaged phototransistors possess higher power dissipation, whereas plastic-packaged phototransistors provide lower cost.



Туре	metal	metal	metal	metal
Package style	coaxial, leaded case	miniature pill	TO-46 flat window	TO-46 dome lensed
Angular response	24°	48°	90°	18°
Light current minimum	3 mA	7 mA	2 mA	8 mA
Peak response	880 nm	880 nm	880 nm	880 nm
Rise/fall time	15 μs typ.	15 μs typ.	15 μs typ.	15 μs typ.
Mounting configuration	through-hole	through-hole	through-hole	through-hole
Termination style	0,46 mm [0.018 in] round leads min. lead length 25,0 mm [1.0 in]	1,57 mm (0.062 in) hole	0,46 mm [0.018 in] round leads min. lead length 12,7 mm [0.5 in]	0,46mm [0.018 in] round leads min. lead length 12,7mm [0.5 in]
Measurements	Ø 1,57 mm x 25,4 mm L [Ø 0.062 in x 1.0 in L]	2,24 mm H x 1,57 mm W x 3,18 mm L [0.088 in H x 0.062 in W x 0.125 in L]	Ø 5,56 mm x 12,70 mm L [Ø 0.219 in x 0.50 in L]	Ø 4,06 mm x 17,77 mm L [Ø 0.160 in x 0.688 in L]
Features	wide sensitivity and operating temperature ranges; mechanically and spectrally matched to SE1450 and SE1470	wide sensitivity and operating temperature ranges; may be directly mounted to double-sided pc-boards; mechanically and spectrally matched to SE2460 and SE2470	wide operating temperature connection for added contr mechanically and spectrall SE3455/5455, and SE3470	ol; enhanced sensitivity; y matched to SE3450/5450,

	and the second s	A CONTRACTOR	-	
SD5491	SDP8405	SDP8406	SDP8436	SMD2440
metal	plastic	plastic	plastic	_
TO-18 dome lensed	T1	side detecting	tight beam sidelooker	ceramic surface mount, glass lens
12°	20°	50°	18°	28°
2 mA	12 mA	1.8 mA	7 mA	1.5 mA
880 nm	880 nm	880 nm	880 nm	880 nm
2 μs typ.	15 μs typ.	15 μs typ.	15 μs typ.	15 μs typ.
through-hole	through-hole	through-hole	through-hole	SMT
0,46 mm [0.018 in] round leads min. lead length 12,7 mm [0.5 in]	0,51 mm [0.020 in] sq leads min. lead length 12,7 mm [0.5 in]	0,51 mm [0.020 in] sq leads min. lead length 12,7 mm [0.5 in]	0,51 mm [0.020 in] sq leads min. lead length 12,7 mm [0.5 in]	SMT
Ø 4,06 mm x 17,77 mm L [Ø 0.160 in x 0.688 in L]	Ø 5,08 mm x 19,05 mm L [Ø 0.20 in x 0.625 in L]	2,24 mm H x 1,57 mm W x 3,18 mm L [0.088 in H x 0.062 in W x 0.125 in L]	2,28 mm H x 4,45 mm W x 18,43 mm L [0.09 in H x 0.175 in W x 0.725 in L]	2,54 mm H x 2,1 mm W x 3,81 mm L [0.10 in H x 0.083 in W x 0.15 in L]
fast response time; wide operating temperature range; external base connection for added control; enhanced sensitivity; mechanically and spectrally matched to SE3450/5450, SE3455/5455, and SE3470/5470	consistent optical properties; wide sensitivity ranges; mechanically and spectrally matched to SEP8505 and SEP8705	wide sensitivity ranges; mechanically and spectrally matched to SEP8506 and SEP8706	enhanced coupling distance; internal visible light rejection filter; wide sensitivity ranges; mechanically and spectrally matched to SEP8736	robust ceramic package with glass lensed optics; mechanically and spectrally matched to SME2470; upright or inverted mounting; compatible with automated solder processes; tape and reel available

Infrared Sensors Reflective Sensors & Low-Light Rejection Phototransis



Reflective sensors are often used when unable to locate emitter and detector on opposing sides of an object, object is not opaque, or object presence/position detection required. Low-light rejection phototransistors provide high contrast ratio in reflective applications where unwanted background reflection may exist.





Series	HLC1395	HOA0149
Package style	miniature	pc/chassis mount
Coupled current (Ic)	0.6 mA min.	1 mA min.
Forward current	10 mA	40 mA
Optimum point of response	1,02 mm [0.04 in]	3,80 mm [0.15 in]
Mounting configuration	pcb mount	pcb or 2,16 mm [0.085 in] dia mounting hole
Termination style	0,51 mm [0.020 in] sq leads min. lead length 12,7 mm [0.5 in]	0,51 mm [0.020 in] sq leads min. lead length 10,16 mm [0.4 in]
Target distance	1,02 mm [0.040 in]	3,81 mm [0.150 in]
Measurements	2,20 mm H x 4,45 mm W x 4,45 mm L [0.087 in H x 0.175 in W x 0.175 in L]	4,83 mm H x 17,78 mm W x 8,89 mm L [0.190 in H x 0.700 in W x 0.35 in L]
Features	diffused (unfocused) reflective sensor; side-looking plastic package; phototransistor output; infrared emitter and phototransistor detector in a single package; low profile	phototransistor output; focused for maximum response; low profile

Note: Product photos not to scale; may be enlarged to show detail.





Series	SDP8475-201	SDP8476-201
Package style	T-1	sidelooker
Angular response	20°	50°
Light current (min.)	4 mA	1 mA
Light current (max.)	14 mA	6 mA
Light current slope	4 mA/mW/cm ² to 14 mA/mW/cm ²	1 mA/mW/cm ² to 6 mA/mW/cm ²
Mounting configuration	through-hole	through-hole
Termination style	0,51 mm [0.020 in] sq leads min. lead length 12,7 mm [0.5 in]	0,51 mm [0.020 in] sq leads min. lead length 12,7 mm [0.5 in]
Measurements	Ø 3,18 mm x 6,35 mm L [Ø 0.125 in x 0.25 in L]	1,52 mm H x 4,45 mm W x 5,75 mm L [0.060 in H x 0.175 in W x 0.225 in L]
Features	low light level immunity; mechanically and spectrally matched to SEP8505 and SEP8705 infrared emitters	low level light immunity; mechanically and spectrally matched to SEP8506 and SEP8706 infrared emitters










HOA1180	HOA1397	HOA1405	HOA2498
chassis mount	pc mount	pc/chassis mount	pc/chassis mount
0.16 mA min.	0.7 mA min.	0.8 mA min.	0.16 mA min.
30 mA	20 mA	30 mA	30 mA
12,7 mm [0.5 in]	1,27 mm [0.05 in]	5,08 mm [0.2 in]	12,7 mm [0.5 in]
mounting tab	pcb mount	mounting tab	mounting tab
28 AWG PVC insulated wire leads min. wire length 305 mm [12 in]	0,51 mm [0.020 in] sq leads min. lead length 2,98 mm [0.275 in]	0,51 mm [0.020 in] sq leads min. lead length 5,08 mm [0.2 in]	0,46 mm [0.018 in] dia leads min. lead length 19,05 mm [0.75 in]
12,7 mm [0.500 in]	1,27 mm [0.050 in]	5,08 mm [0.200 in]	12,7 mm [0.500 in]
6,35 mm H x 6,35 mm W x 15,88 mm L [0.25 in H x 0.25 in W x 0.625 in L]	4,95 mm H x 6,35 mm W x 4,95 mm L [0.195 in H x 0.25 in W x 0.195 in L]	5,33 mm H x 17,27 mm W x 23,11 mm L [0.210 in H x 0.680 in W x 0.911 in L]	6,35 mm H x 6,35 mm W x 15,88 mm L [0.25 in H x 0.25 in W x 0.625 in L]
glass lensed, focused for maximum response; choice of phototransistor or pho- todarlington output; enhanced sensitivity; wide operating range	diffused (unfocused) reflective sensors; choice of phototransistor or photodarlington output; low profile; unfocused	phototransistor output; focused; ambient light and dust protective filter	glass lensed, focused for maximum response; choice of phototransistor or pho- todarlington output; focused; wide operating temperature; employs metal-can packaged components



Infrared Sensors Transmissive Sensors



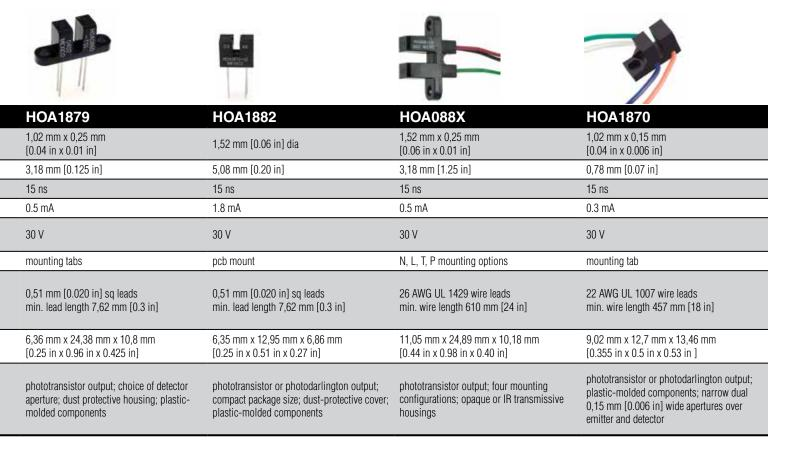
Available in multiple package styles and mounting configurations, various slot widths, and aperture window sizes. Choice of phototransistor, photodarlington, or Optoschmitt output. Potential applications include printers/copiers, motion control, meters, data storage, scanning, automated transactions, and medical equipment.





	đe	
9	22	

Series	HOA1877	HOA825	HOA086X
Sensor aperture	1,52 mm [0.06 in] dia	1,52 mm [0.06 in] dia	1,52 mm x 1,27 mm [0.06 in x 0.05 in]
Slot width	9,53 mm [0.375 in]	4,19 mm [0.165 in]	3,18 mm [0.125 in]
Rise/fall time (typ.)	15 ns	15 ns	15 ns
Coupled current (Ic) min.	0.5 mA	0.5 mA	1 mA
Collector-emitter break- down voltage (min.)	30 V	30 V	30 V
Mounting configuration	mounting tabs	N, L, T, P mounting options	N, L, T, P mounting options
Termination style	0,46 mm [0.018 in] diameter leads min. lead length 9,53 mm [0.375 in]	0,51 mm [0.020 in] sq leads min. lead length 10,16 mm [0.4 in]	0,51 mm [0.020 in] sq leads min. lead length 10,16 mm [0.4 in]
Measurements (H x W x L)	7,62 mm x 31,75 mm x 15,88 mm [0.3 in x 1.25 in x 0.625 in]	6,35 mm x 22,86 mm x 10,31 mm [0.25 in x 0.90 in x 0.41 in]	11,05 mm x 24,89 x 10,18 mm [0.44 in x 0.98 in x 0.40 in]
Features	phototransistor or photodar- lington output; wide operating temperature; high optical axis position	phototransistor output; four mounting configurations; plastic-molded components	phototransistor output; four mounting configurations; opaque or IR transmissive housings; plastic molded components



Honeywell¹⁷

Liquid Level Sensors



Incorporates the principle of total optical reflection to create a fast, accurate, reliable, and cost-effective solid state sensor with no moving parts. Used for the detection of liquid level or liquid leaks, and are designed to switch digital I/O, LEDs, coil relays, buzzers, and incandescent lamp indicators. Broad portfolio covers numerous potential applications including home appliances, food and beverage, vending machines, medical, industrial compressors, HVAC, transportation, aerospace, and military.



Series	LLE
Description	miniature sensors offering a variety of housing types (both plastic & metal); available in standard and high temperature
Sensing tip	polysulphone
Housing	polysulphone, nickel-plated brass, stainless steel
Supply voltage range	5 Vdc to 12 Vdc
Supply current	5 mA or 15 mA max.
Output	normally open in air 10 mA or 40 mA max. (sink)
Termination	lead wires; UL1429-26 AWG, min. wire length 250 mm [9.84 in]
Seal washer	nitrile rubber, vamac rubber
Operating tem- perature range	-25 °C to 80 °C [-13 °F to 176 °F] or -40 °C to 125 °C [-40 °F to 257 °F]
Measurements	19,0 mm H x 19,0 mm W x 12,4 mm L [0.75 in H x 0.75 in W x 0.49 in L]
Operating pressure	plastic: 5 bar [70 psi]; metal: 25 bar [350 psi]
Mounting thread	plastic: M12 x 1 or push-in; metal: 1/2 in BTSP
Features	variety of housing types; no moving parts; sinking output; microprocessor compatible; fast response





LLN	POS
metal-housed sensors for use in high-temperature industrial applications (e.g., HVAC, generators) and military applications	rugged sensors with a crystal tip to sense aggressive chemical liquids in most harsh environments; for use in chemical and military applications
polysulphone	crystal
stainless steel	stainless steel
10 Vdc to 40 Vdc	12 Vdc to 28 Vdc
60 mA max.	25 mA max.
normally open or normally closed in air 200 mA max. (sink)	normally open or normally closed in air 200 mA max. (sink/source)
3-pin Lumberg/Brad Harrison-type connector	lead wire or Brad Harrison-type connector
fluorocarbon	o-ring or teflon tape
-40 °C to 125 °C [-40 °F to 257 °F]	-40 °C to 100 °C [-40 °F to 212 °F] or -40 °C to 125 °C [-40 °F to 257 °F]
24,0 mm H x 24,0 mm W x 90,0 mm L [0.95 in H x 0.95 in W x 3.54 in L]	25,4 mm H x 25,4 mm W x 138 mm L [1.0 in H x 1.0 in W x 5.43 in L]
25 bar [350 psi]	20 bar [280 psi]
3/8 in BSP	G 1/2 in
no moving parts; 200 mA sinking output TTL compatible; stainless steel	NPN or PNP output; stainless steel; crystal sensing tip



As one of the world's leading providers of sensors and switches, Honeywell understands and meets the requirements of a wide variety of industries.

Honeywell Sensing and Control is a global leader in providing reliable, costeffective sensing and switching solutions for our customers' applications. We serve thousands of customers in four core industry segments: industrial, medical equipment, transportation, and aerospace/military products.

Aerospace

Aerospace applications are among the most demanding for any type of product. Rigorous FAA requirements, extreme environments (temperature, shock, vibration, the need for hermetic sealing), and the ability to customize devices are just a few of the parameters often required of sensors and switches in these applications. Aerospace customers typically value speed in prototyping and development, and Honeywell's vertically integrated, AS9100-approved manufacturing locations enhance our ability to produce devices in a wide variety of packages. The precision output of our products helps reduce risk and cost in key applications while also minimizing the need for unscheduled maintenance.

Honeywell's in-depth aerospace engineering experience allows us to work with customers in the design and development of

products that best meet the specified requirements of their individual applications. Making products simple to install makes the job easier every step of the way. And, the odds are that Honeywell is already on the list of trusted suppliers for many aerospace companies, underscoring the decades of experience we bring to this field.

Honeywell products for this industry (many of them PMAcertified) include force sensors, load cells, potentiometers, pilot controls, pressure sensors, pressure switches, resolvers, sensor/ actuator assemblies for systems ranging from aerostructures to fuel control to flight surfaces, speed sensors, temperature probes, thermostats, torque sensors, y-guides for cargo systems, MICRO SWITCHTM sealed and high-accuracy switches, MICRO SWITCHTM pushbutton switches, and MICRO SWITCHTM rocker and toggle switches.

Medical

Medical applications typically require sensors and switches that are highly stable and extremely reliable to enhance patient safety and comfort. Stability is often essential to minimize long term drift, reduce the need for recalibration, and improve ease of use for medical equipment operators. Reliability enhances patient safety in life-critical applications, reduces downtime, and improves test throughput in applications such as clinical diagnostics. The product needs to be easy to use and easy to design into a system, so Honeywell's extensive customization and built-in calibration/amplification capabilities are strong benefits. Confidence in Honeywell's product performance, reliability, and availability provide peace of mind for medical equipment manufacturers who choose Honeywell.

Honeywell offerings for this industry include airflow sensors, silicon and stainless steel media isolated pressure sensors, Hall-effect magnetic position sensors, humidity sensors, flexible heaters, force sensors, thermostats, commercial solid state sensors, infrared sensors, oxygen sensors, pressure and vacuum switches, potentiometers and encoders, MICRO SWITCH[™] pushbutton, rocker, and toggle switches, and hour meters.

Industrial

The industrial arena can be a rough one. From high-speed food processing to high-force stamping applications, reliable and cost-effective sensors and switches often help minimize repair costs, maximize system life, and reduce overall system expense. Durability can mean the difference between smooth-running processes and expensive downtime. Accurate, repeatable sensor or switch output can reduce the need for calibration once the device is applied. Because of the wide variety of potential applications, Honeywell's ability to deliver a customized product that can meet virtually any size, weight, and power requirement – as well as any packaging stipulations for tough, harsh environments – often makes it easy to incorporate and use our

devices. Safety is another important consideration for industrial users, and our products meet a wide variety of regulatory safety requirements.

Honeywell's industrial product line includes airflow sensors, current sensors, humidity sensors, fiber-optic and liquid-level sensors, linear position sensors, oxygen sensors, pressure sensors, potentiometers and encoders, speed sensors, temperature probes, ultrasonic sensors, wirewound resistors, thermostats, commercial solid state sensors, flex heaters, SMART position sensors, silicon and stainless steel media isolated pressure sensors, force sensors, safety light curtains, push-pull switches, and MICRO SWITCH[™] snap-action switches, hazardous area switches, safety switches, key and rotary switches, limit switches, sealed and high-accuracy switches, pushbutton, rocker, toggle switches, and relays.

Transportation

Getting from Point A to Point B is often challenging for endcustomers of transportation providers – Honeywell aims to make the trip easier with highly reliable, cost-effective switches and sensors. Our products are designed to support rigorous engine requirements, and their efficiency can also help optimize engine performance. Customization is often required to allow a switch or sensor to be mounted in tight or challenging environments including vibration, temperature extremes, and road contamination. The durability of Honeywell products enhances system reliability, which is also boosted by the stable, accurate output of our devices. All of these capabilities allow demanding customers to rely on Honeywell's many years of experience in the transportation industry.

Honeywell products for transportation applications include Hall-effect rotary position sensors, inertial measurement units, infrared sensors, keyless entry sensors, magnetic position sensors, pressure sensors, speed and direction sensors, ultrasonic sensors, thermostats, temperature probes, commercial solid state sensors, SMART position sensors, and MICRO SWITCH[™] pushbutton, rocker, and toggle switches.



Sensing and Control Product Portfolio — Product reliat

With more than 50,000 sensing, switching and control products ranging from snap-action, limit, toggle and pressure switches to position, spe





Magnetic sensors: Digital and analog Hall-effect position ICs, magnetoresistive position ICs, Hall-effect vane, gear-tooth and magnetic sensors. May be used in: Speed and RPM Sensing • Motor/Fan Control • Magnetic Encoding • Disc Speed • Tape • Flow-Rate Sensing • Conveyors • Ignitions • Motion Control/Detection • Power/Position • Magnetic Code Reading • Vibration • Weight Sensing

ELECTROMECHANICAL SWITCHES



MICRO SWITCH[™] basic switches: Snap-action precision switches. Compact Lightweight. Designed for repeatability and enhanced life. Basic switches: large, standard, miniature, subminiature, hermetically sealed, water-tight and high-temperature versions. May be used in: Vending Machines • Communication Equipment • HVAC

Appliances • Automotive • Electronic Gaming Machinery • Valve Controls
Irrigation Systems • Foot Switches • Pressure • Temperature Controls



MICRO SWITCH[™] hazardous area switches: Flame path designed to contain and cool escaping hot gases that could cause an explosion. MICRO SWITCH[™] EX, BX, CX and LSX Series. *May be used in:* Grain Elevators and Conveyors • Off-Shore Drilling • Petrochemical • Waste-Treatment Plants • Control Valves • Paint Booths • Hazardous Waste Handling Facilities



Pressure and vacuum switches: Feature setpoints from 3 psi to 4500 psi. Rugged components have enhanced repeatability, flexibility and wide media capability. Uses diaphragm or quad seal/piston. May be used in: Transmissions • Hydraulics • Brakes • Steering • Generators/Compressors • Dental Air • Embalming Equipment • Oxygen Concentrators • Air Cleaners • Fuel Filters • Pool Water Pressure



MICRO SWITCH[™] sealed and high accuracy switches: Precision "snap action" mechanisms. Wide variety of actuators, terminations,

circuitry configurations, electrical ratings, contact materials and operating characteristics.

May be used in: Landing Gear • Flap/Stabilizer Controls • Thrust Reversers • Space Vehicles • Armored Personnel Carriers • De-Icer Controls • Wingfold Actuators • Industrial Environments • Valves • Underwater



Key and rotary switches: Environmentally sealed, 2-3-4 position switches. O-rings help keep dirt and moisture out and prolong life. *May be used in:* All-Terrain Vehicles • Golf Carts • Snowmobiles • Scissor Lifts • Telehandlers • Construction and Marine Equipment • Skid Loaders • Agricultural Equipment • Material Handlers



MICRO SWITCH[™] toggle switches: Hermetic and environmentally sealed options. Enhanced reliability. Center pin for ultimate stabilization. Available in many shapes, sizes and configurations.

May be used in: Aerial Lifts • Construction Equipment • Agriculture and Material-Handling Equipment • Factory-Floor Controls • Process Control • Medical Instrumentation • Test Instruments • Military/Commercial Aviation

LIMITLESS[™] WIRELESS SOLUTIONS



Limitless[™] switches and receivers: Combines the best of MICRO SWITCH[™] limit switches with commercial wireless technology. Beneficial for remote monitoring where wiring/ maintenance is not physically possible or economically feasible. Used for position sensing and presence/absence detection. Limitless[™] Operator Interface: Adds a human interface device to the product-driven interfaces of Limitless[™] switches and receivers. Choose and install a desired operator or utilize one of Honeywell's pushbuttons.

May be used in: Valve Position - Crane Boom/Jib/Skew Position - Lifts - Material Handling - Presses - Construction/Ag Machines - Conveyors - Industrial Environments - Remote/ Temporary Equipment - Grain Diverters or Flaps - Door Position

pility. Industry knowledge. Expertise. Standard with every order.

eed, pressure and airflow sensors, Honeywell Sensing and Control has one of the broadest sensing and switching portfolios available.





MICRO SWITCH[™] aerospace-grade pressure switches: Lightweight, compact pressure switches. Meets military and D0-160 standards. Lower operating force provides application versatility with enhanced precision. Design modularity allows for configuration of the switch, facilitating rapid customization.

May be used in: Aerospace Systems • Engines, Fuel Pressure and Hydraulic Systems • Military Ground Vehicles • Ordnance and Munitions Release Systems • Military Maritime Systems



MICRO SWITCH[™] pushbutton switches: Lit or unlit. Wide range of electrical and display design, pushbuttons and manual switches. Many shapes, sizes and configurations. Easy to apply, operate and maintain. May be used in: Control Boards and Panels • Industrial and Test Equipment • Flight Decks • Medical Instrumentation • Process Control





MICRO SWITCH[™] limit switches: Broadest and deepest limit switch portfolio. Rugged, dependable position detection solutions. MICRO SWITCH[™] heavy-duty limit switches (HDLS), medium-duty and global limit switches. Hermetically and environmentally sealed switches.

May be used in: Machine Tools • Woodworking • Textile • Printing Machinery • Metal Fabrication • Balers/Compactors • Forklifts • Bridges • Robotics • Wind Turbines • Elevators • Moving Stairs • Doors • Dock Locks/Levelers • Aerial Lifts • Cranes • Conveyors • Rail • Shipboards • Dock Side

MICRO SWITCH[™] sealed and standard rocker switches: Wide range of electrical and display design. Many shapes, sizes, buttons and configurations to enhance manual operation.

May be used in: Transportation • Agricultural and Construction Equipment • Test Equipment • Heavy-Duty Machinery • Marine Equipment • Small Appliances • Telecom • Medical Instrumentation • Commercial Aviation

SAFETY PRODUCTS



MICRO SWITCH™ safety switches: For operator point-of-operation protection, access detection, presence sensing, gate monitoring and electrical interfacing. High-quality, dependable, cost-effective solutions. *May be used in*: Packaging and Semi-Conductor Equipment • Plastic-Molding Machinery • Machine Tools • Textile Machines • Lifts • Industrial Doors • Balers • Compactors • Aircraft Bridges • Telescopic Handlers • Refuse Vehicles



Warranty/Remedy

Honeywell warrants goods of its manufacture as being free of defective materials and faulty workmanship. Honeywell's standard product warranty applies unless agreed to otherwise by Honeywell in writing; please refer to your order acknowledgement or consult your local sales office for specific warranty details. If warranted goods are returned to Honeywell during the period of coverage, Honeywell will repair or replace, at its option, without charge those items it finds defective. The foregoing is buyer's sole remedy and is in lieu of all other warranties, expressed or implied, including those of merchantability and fitness for a particular purpose. In no event shall Honeywell be liable for consequential, special, or indirect damages.

While we provide application assistance personally, through our literature and the Honeywell web site, it is up to the customer to determine the suitability of the product in the application.

Specifications may change without notice. The information we supply is believed to be accurate and reliable as of this printing. However, we assume no responsibility for its use.

Find out more

To learn more about Honeywell's sensing and control products, call +1-815-235-6847, email inquiries to info.sc@honeywell.com, or visit sensing.honeywell.com

Honeywell Sensing and Control

1985 Douglas Drive North Golden Valley, MN 55422 honeywell.com

Honeywell

006495-6-EN IL50 GLO February 2015 © 2015 Honeywell International Inc. All rights reserved